# 

# **ANDALUSIA CITY**

SCHOOL SYSTEM SNAPSHOT: 2020 EDITION\* 1201 C.C. Baker Avenue | Andalusia, AL 36421 | (334) 222-3186, Ext. 3

Superintendent Board Members Ted Watson

Dr. David McCalman, Amy Dugger, David Bryant, Sammy Glover, Tommy Wright

I

### By the Numbers

<u></u>	Schools <sup>1</sup>	3					
	Students/ADM <sup>2</sup>						
1	Free & Reduced Lunch						
	Community Eligibility Program	<b>47</b> %					
	Number of Route Buses <sup>3</sup> State-Funded Buses <sup>4</sup> Students Bused	•=••					
<b>Å</b>	903 190						
-11	Teachers	104					
	Principals/ Assistant Principals	6					
	Counselors	4					
	Librarians	3					
	Other Certified Employees	3					
	Support Personnel	70					
<sup>1</sup> Schools with enrollment, including Alternative and Career Technical Education							

Schools with enrollment, including Alternative and Career Technical Education
 Average Daily Membership

- <sup>3</sup> Data collected in FY16 and used for FY18 funding
- <sup>4</sup> Percent of school system bus fleet renewal eligible for state funding
- <sup>5</sup> Calculation excludes Transportation Fleet Renewal and Public School Fund Capital Outlay
- <sup>6</sup> 2017-2018 NEA Rankings of the States

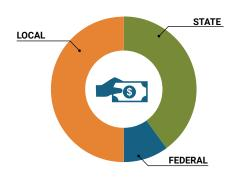
<b>\$1,474,17</b> Cost of One Mont Operation <sup>5</sup>	122221	<b>2.26</b> Number of Months Reserve Balance
Compare Your Schoo Total Per-Pupil Expenditures		
ANDALUSIA CITY	\$	\$8,847
ALABAMA AVERAGE		\$9,901
ALABAMA LOWEST SYSTEM	\$5,91	3
ALABAMA HIGHEST SYSTEM		\$13,445
UNITED STATES AVERAGE <sup>6</sup>		\$12,602
Andalusia City Per Pupil Expenditures		
Federal PPE Rank	52	
State PPE Rank	120	S
Local PPE Rank	97	

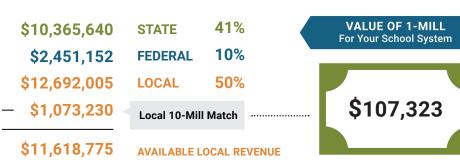
Per Pupil Expenditures among 137 systems

OVERALL SYSTEM RANK 120

### School System Revenue

### How was your school system funded?<sup>1</sup>



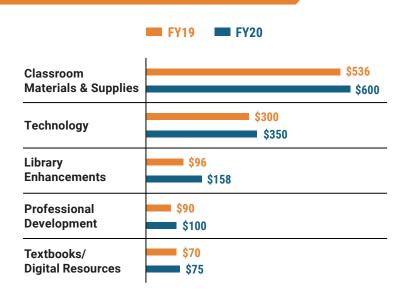


### **School System Spending**

### How did your school system spend state & local dollars?<sup>1</sup>

	STATE SPENDING <sup>2,3</sup>	LOCAL SPENDING <sup>2</sup>	STATE Salaries	LOCA Non-Personnel Operations	L Salarie
Salaries	\$7,067,259	\$310,649	Benefits		-
Benefits	\$2,839,738	\$78,119			
Non-Personnel Operations	\$689,335	\$1,938,678	Non-Personnel		
TOTAL	\$10,596,332	\$2,327,446	Operations		
<ul> <li><sup>1</sup> Revenues and expenditures may contain nominal variances</li> <li><sup>2</sup> Does not include debt service or capital outlay</li> <li><sup>3</sup> Includes 10-mill match</li> </ul>				of state funding goe Personnel Operations	

# **Instructional Support**



# Educational Advancement & Technology Fund<sup>4</sup>



<sup>4</sup>These one-time supplemental funds may be used for repairs and deferred maintenance, classroom instructional supplies, insurance for facilities, transportation, technology and school safety measures.

# System Debt

TOTAL DEBT<sup>5</sup> \$3,913,336 DEBT PER STUDENT \$2,278

<sup>5</sup> The debt totals in system audit reports may differ due to audit adjustments

43 South Jackson Street Montgomery, Alabama 36104

1-800-562-0601 | AlabamaSchoolBoards.org

🎔 @AlaSchoolBoards 🛛 f Facebook.com/AlabamaSchoolBoards



Sally Smith, J.D. Executive Director

**Lissa Tucker, J.D.** Director of Government Relations